

SICK Sensor Intelligence.

**CONTRAST SENSORS** 

CONTRAST SENSORS



### Ordering information

| Туре               | Part no. |
|--------------------|----------|
| KTX-WB9114224UZZZZ | 1084195  |

Other models and accessories → www.sick.com/KTX\_Prime



### Detailed technical data

### Features

| Special applications            | Standard  |
|---------------------------------|---|
| Device type                     | Standard  |
| Dimensions (W x H x D)          | 30 mm x 53 mm x 78.5 mm   |
| Sensing distance                | 13 mm   |
| Sensing distance tolerance      | ± 5 mm  |
| Housing design (light emission) | Rectangular   |
| Light source                    | LED, RGB <sup>1)</sup>  |
| Wave length                     | 470 nm, 525 nm, 625 nm  |
| Light emission                  | Short device side   |
| Light spot size                 | 0.9 mm x 3.8 mm   |
| Light spot direction            | Vertical <sup>2)</sup>  |
| Receiving filters               | None  |
| Teach-in mode                   | 1-point teach-in, 2-point teach-in, teach-in dynamic, auto mode |
| Output function                 | Light/dark switching  |
| Delay time                      | Adjustable  |
| Special features                | -   |
| Delivery status                 | 2-point teach-in  |
| Parameter presettings           | None  |

 $^{1)}$  Average service life: 100,000 h at  $T_{U}$  = +25 °C.

 $^{\mbox{2})}$  In relation to long side of housing.

#### \_ \_ \_

### Mechanics/electronics

| Supply voltage                   | 10.8 V DC 28.8 V DC <sup>1)</sup>  |
|----------------------------------|--|
| Ripple                           | $\leq$ 5 V <sub>pp</sub> <sup>2)</sup>   |
| Current consumption              | < 100 mA <sup>3)</sup>   |
| Switching frequency              | 50 kHz <sup>4) 5)</sup>  |
| Response time                    | 10 µs <sup>6) 7)</sup>   |
| Jitter                           | 5 μs <sup>8)</sup>   |
| Switching output                 | PUSH/PULL  |
| Switching output (voltage)       | Push/Pull: HIGH = $V_S - 3 V / LOW \le 3 V$  |
| Output current I <sub>max.</sub> | 100 mA <sup>9)</sup>   |
| Input, teach-in (ET)             | Teach: U = 10 V < $V_{S}$  |
| Input, blanking input (AT)       | Blanked: U = 10 V < Uv   |
| Input, fine/coarse (F/C)         | Coarse: U = 10 V < Uv  |
| Input, light/dark (L/D)          | Light: U = 10 V < Uv   |
| Retention time (ET)              | 25 ms, non-volatile memory   |
| Connection type                  | Male connector M12, 4-pin  |
| Protection class                 | III  |
| Circuit protection               | U <sub>V</sub> connections, reverse polarity protected<br>Output Q short-circuit protected<br>Interference pulse suppression |
| Enclosure rating                 | IP67   |
| Weight                           | 94 g   |
| Housing material                 | Plastic, VISTAL®   |
| Optics material                  | Plastic, PMMA  |

 $^{(1)}$  Limit values: DC 12 V (-10 %) ... DC 24 V (+20 %).Operation in short-circuit protected network max. 8 A.

 $^{2)}$  May not exceed or fall below  ${\rm U}_{\rm V}$  tolerances.

<sup>3)</sup> Without load.

<sup>4)</sup> With light/dark ratio 1:1.

<sup>5)</sup> 1-point teach-in (color mode): 16 kHz.

<sup>6)</sup> Signal transit time with resistive load.

 $^{7)}$  1-point teach-in (color mode): 30  $\mu s.$ 

 $^{(8)}$  1-point teach-in (color mode): 15  $\mu s.$ 

<sup>9)</sup> Total current of all Outputs.

### Communication interface

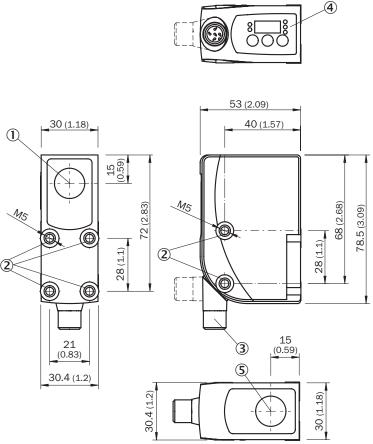
| Analog         | ✓, Analog output (voltage) |
|----------------|----------------------------|
| Analog output  | Q <sub>A</sub>             |
| Number         | 1                          |
| Туре           | Voltage output             |
| Voltage        | 0 V 10 V                   |
| Digital output | Q1                         |
| Number         | 1                          |
| Ambient data   |                            |

CONTRAST SENSORS

| Ambient storage temperature | -25 °C +75 °C                            |
|-----------------------------|--|
| Shock load                  | According to IEC 60068-2-27 (30 g/11 ms) |
| UL File No.                 | E181493                                  |
| Classifications             |  |
| ECI@ss 5.0                  | 27270906                                 |
| ECI@ss 5.1.4                | 27270906                                 |
| ECI@ss 6.0                  | 27270906                                 |
| ECI@ss 6.2                  | 27270906                                 |
| ECl@ss 7.0                  | 27270906                                 |
| ECI@ss 8.0                  | 27270906                                 |
| ECI@ss 8.1                  | 27270906                                 |
| ECI@ss 9.0                  | 27270906                                 |
| ECl@ss 10.0                 | 27270906                                 |
| ECl@ss 11.0                 | 27270906                                 |
| ETIM 5.0                    | EC001820                                 |
| ETIM 6.0                    | EC001820                                 |
| ETIM 7.0                    | EC001820                                 |
| UNSPSC 16.0901              | 39121528                                 |

### Dimensional drawing (Dimensions in mm (inch))

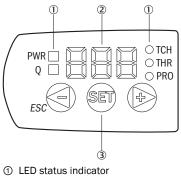
**KTX** Prime



- ① Optical axis and light emission, long housing side (type-dependent)
- ② Threaded mounting hole M5
- 3 Connector M12 (rotatable up to 180°)
- ④ Control panel
- ⑤ Optical axis and light emission, short housing side (type-dependent)

### Adjustments

### KTS/KTX Prime



- ② Display
- ③ Control panel

**CONTRAST SENSORS** 

### **Connection diagram**

Cd-384

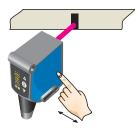


### **Concept of operation**

KTS/KTX Prime - setting the switching threshold (2-point teach-in)

Suitable for manual positioning of the object to be detected, e.g. marks and background.

### 1. Position mark



2. Position background

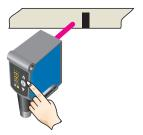
When setting the contrasts to be detected, "1st" flashes. Press set button.

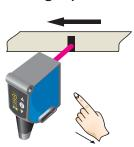
When setting the contrasts to be detected, "2nd" flashes. Press set button. The Quality of Teach is displayed.

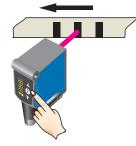
KTS/KTX Prime - Setting the switching threshold (teach-in dynamic)

Suitable for teaching in moving objects.

- 1. Position background
- 2. Move at least the mark and background using the light spot



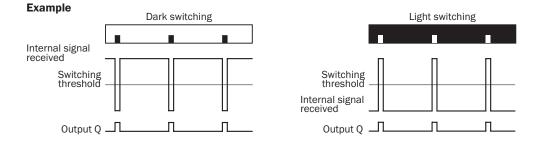




Press the Set pushbutton to start the teach-in process.

The display lights up during repeat length detection (---).

Press the Set pushbutton to end the teach-in process. The Quality of Teach is displayed.



#### Switching characteristics

The optimum emitted light is selected automatically (at RGB variants).

Static teach-in: light/dark setting is defined using teach-in sequence.

Dynamic teach-in: switching output active on mark, if background is longer in the field of view during the teach-in. The switching threshold is set in the center between the background and the mark.

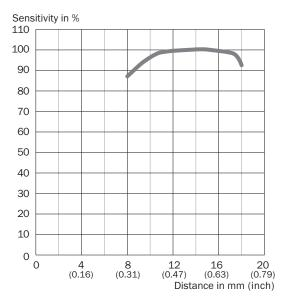
Keylock (activation and deactivation): Press and hold the "+" pushbutton > 10 s.

The Q-LED (yellow) flashes and the "Err" error message appears on the display.

**CONTRAST SENSORS** 

### Sensing distance

Sensing distance 13 mm, light spot direction horizontal/vertical



### **Recommended accessories**

Other models and accessories → www.sick.com/KTX\_Prime

|                             | Brief description   | Туре                   | Part no. |  |  |
|-----------------------------|---|------------------------|----------|--|--|
| Universal bar clamp systems |   |                        |          |  |  |
|                             | Plate G for universal clamp bracket, steel, zinc coated, Universal clamp (2022726), mounting hardware                                 | BEF-KHS-G01            | 2022464  |  |  |
|                             | Mounting bar, straight, 200 mm, steel, steel, zinc coated, without mounting hardware  | BEF-MS12G-A            | 4056054  |  |  |
| $\langle$                   | Mounting bar, L-shaped, 150 mm x 150 mm, steel, steel, zinc coated, without mounting hardware   | BEF-MS12L-A            | 4056052  |  |  |
| Plug connectors and cables  |   |                        |          |  |  |
| -                           | Head A: female connector, M12, 4-pin, straight, A-coded<br>Head B: Flying leads<br>Cable: Sensor/actuator cable, PVC, unshielded, 5 m | YF2A14-<br>050VB3XLEAX | 2096235  |  |  |
|                             | Head A: male connector, M12, 4-pin, straight<br>Head B: -<br>Cable: unshielded  | STE-1204-G             | 6009932  |  |  |

# SICK AT A GLANCE

SICK is one of the leading manufacturers of intelligent sensors and sensor solutions for industrial applications. A unique range of products and services creates the perfect basis for controlling processes securely and efficiently, protecting individuals from accidents and preventing damage to the environment.

We have extensive experience in a wide range of industries and understand their processes and requirements. With intelligent sensors, we can deliver exactly what our customers need. In application centers in Europe, Asia and North America, system solutions are tested and optimized in accordance with customer specifications. All this makes us a reliable supplier and development partner.

Comprehensive services complete our offering: SICK LifeTime Services provide support throughout the machine life cycle and ensure safety and productivity.

For us, that is "Sensor Intelligence."

# WORLDWIDE PRESENCE:

Contacts and other locations -www.sick.com



Online data sheet

